

Better data. Better schools.™

## CALPADS Reports

To Review and Monitor by Submission

## CALPADS User Manual

How to find out about reports for monitoring and oversight when preparing to certify your data





Getting Started ▼ Functionality Map ▼ Resource ▼

Q Search

Help ▼

Next →

#### County/Authorizing LEA Reports

Fall 1 C/A Report Mapping Guides

Fall 2 C/A Report Mapping Guides

EOY 2 C/A Report Mapping Guides

EOY 3 C/A Report Mapping Guides

## County/Authorizing LEA Reports

#### Fall 1 C/A Report Mapping Guides

1.1 - C/A Enrollment - Primary Status by Subgroup

1.17 - C/A FRPM-English Learner-Foster Youth - Count

2.1 - C/A Title III Eligible Immigrants - Count

2.8- C/A English Language Acquisition Status - Count by Primary Language

2.9 - C/A English Language Acquisition Status - Census Comparison

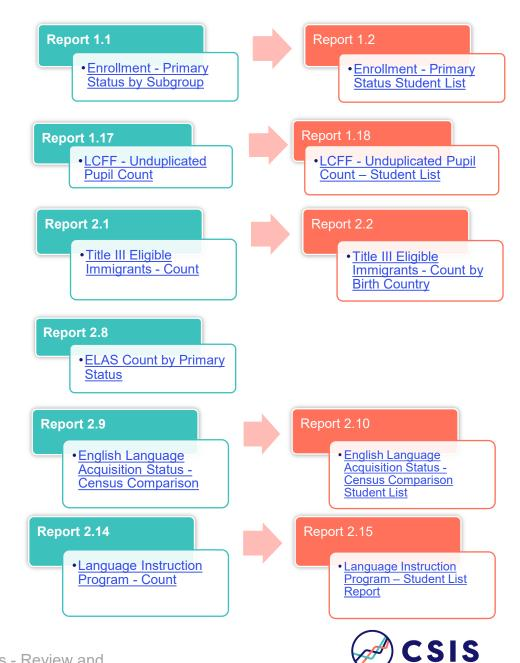
2.12 - C/A English Language Acquisition Status - ELs Reclassified RFEP

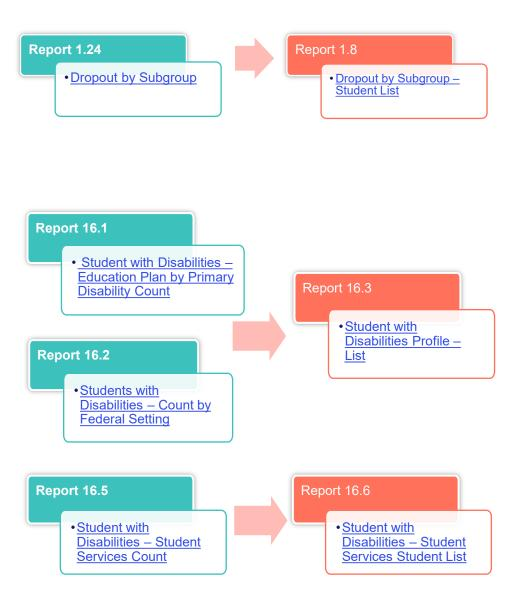




## Fall 1 Reports Census LCFF

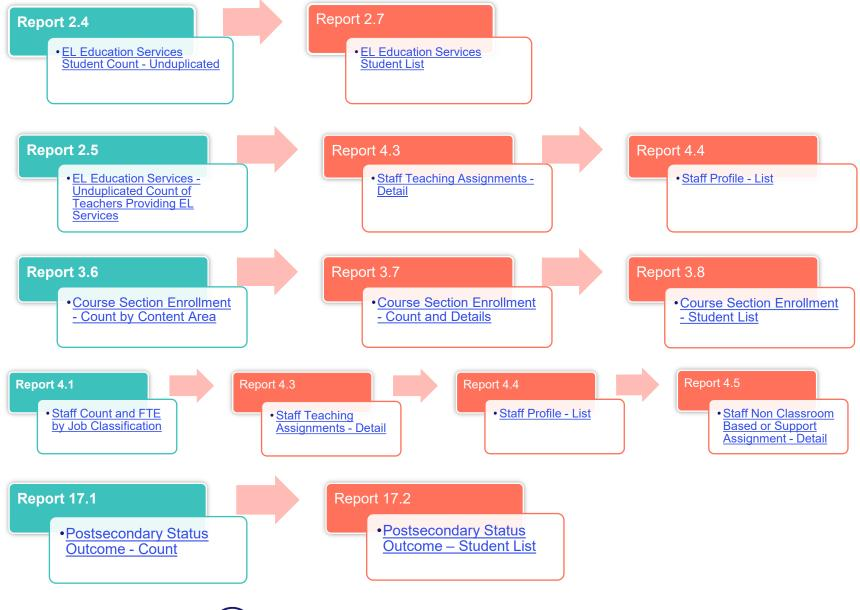






# Fall 2 Reports EL services Staff Course Enrollment Postsecondary

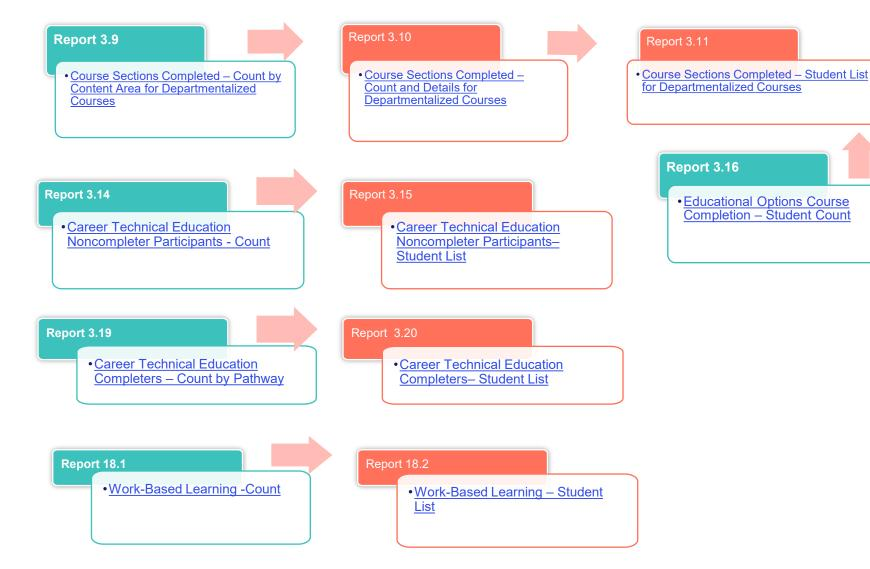






# EOY 1 Reports Course Completion CTE Work Based Learning

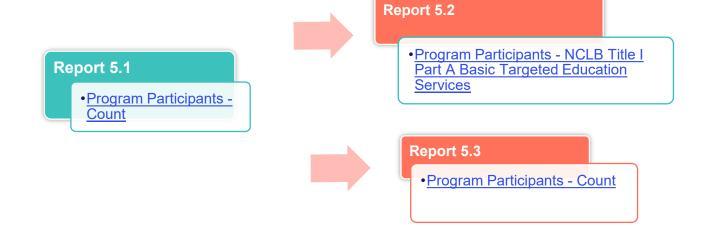






# **EOY 2 Reports Program Participation**







#### EOY 3 **Reports**



•ELA Status – ELs

Reclassified RFEP (EOY

#### Report 8.1 (EOY 3)

• Student Profile - List (EOY3)

Graduates and

Completers Student List

#### Report 7.11

Report 7.13

Report 7.15

Report 7.10

•Incident Result - Count

• Student Offense - Count

by Offense

•Incident Results-

Incident Count

#### Report 7.14

Report 7.18

Report 7.12

•Incident Offense-Student List

Incident Removals for

- Student List

Students with Disabilities

•Incident Results -

Student List

#### Report 2.17

Report 1.23

•ELA Status – ELs Reclassified RFEP Student List (EOY 3)

#### Report 5.5

Homeless Student List

#### Report 7.16

 Incident Removals for Students with Disabilities Count

Persistently Dangerous

Offense Expulsions

#### Report 7.17

 Unilateral Removals for Students with Disabilities -Count

#### LEGEND





#### Report 5.4

Report 2.16

 Homeless Students **Enrolled - Unduplicated** Count by School

#### Report 14.1

•Student Absenteeism -Count

#### Report 14.2

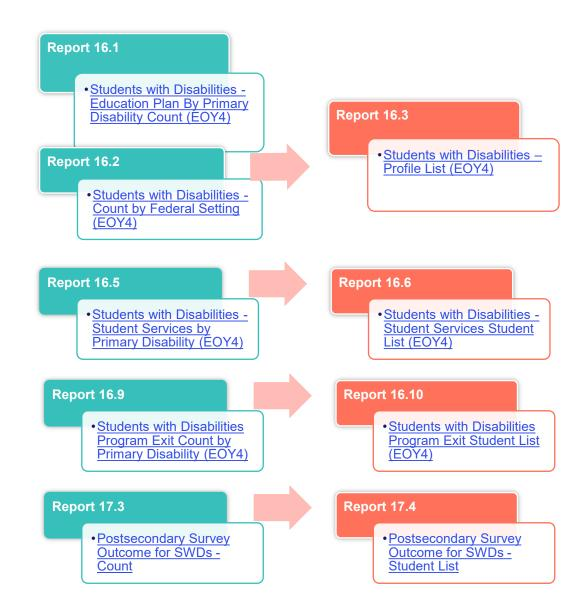
•Student Absences -Student List





## **EOY 4 Reports**





#### **Report 16.11**

 Students with Disabilities – Annual Comparison Report (EOY 4)



#### Additional Resources and Links

- CALPADS Reports Functionality Video
- Accessing Reports, Report Features
- Snapshot/ODS Reports
- SELPA Reports
- Accountability and Monitoring Reports (Cohort, Special Ed)
- Submission Reports



### Questions?

Contact us at <a href="https://csis.fcmat.org/contact-us">https://csis.fcmat.org/contact-us</a>

